



## Pirate Ship Ride

## Design and Instructions by the BrickNerd Team

Going to an amusement park is always one of the most thrilling adventures as a kid. The fantastic sights, the smells of popcorn and cotton candy in the air, the sounds of screaming thrill-seekers.

One of the more memorable and iconic rides from many amusement parks is the pirate ship ride that rocks back and forth like a ship on the waves.

The BrickNerd team has designed a small version of this rocking ride, complete with a mini ticket stand, a ship that swings, and a ride logo!

Don't miss the new 2L bars being used to help hang the ship or the well-placed grille tiles used to make tiny portholes. You can even change the printed tile to theme the pirate ship ride to whatever you want. How fun!

This was a fun little model to design – we hope you'll enjoy building it just as much as we did designing it!

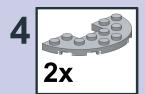
**Parts List** (Parts can be ordered through Bricklink.com by searching by part number and color)

	Qt	y	Part	Color	Description
-	1	92582.dat	Dark Red	Hinge Plate with Single	2 x 2 Locking Finger On Top
	4	3024.dat	Lt Bluish Grey	Plate 1 x 1	
	2	3633.dat	Lt Bluish Grey	Fence Lattic	e 1 x 4 x 1
	2	4274.dat	Lt Bluish Grey	Technic Pin	1/2
	4	11477.dat	Lt Bluish Grey	Slope Brick	Curved 2 x 1
	2	18646.dat	Lt Bluish Grey	Plate 3 x 6 with 1 x 2	
	1	32123a.dat	Lt Bluish Grey		h 1/2 Smooth Hole Reduced
	2	33909.dat	Lt Bluish Grey	Plate 2 x 2 on One Ed	
	4	44861.dat	Lt Bluish Grey	Plate 1 x 2 Top (Thick	with Single Clip on C-Clip)
	1	63868.dat	Black	Plate 1 x 2 tal on End	with Clip Horizon- (Thick C-Clip)
	1	6541.dat	Medium Azure	Technic Bric	ek 1 x 1 with Hole
	1	24131.dat	Medium Azure	Figure Frien	ds Party Hat
	1	14769pm3.dat	Light Aqua		Round with Round Stud with Water attern
	7	24866.dat	Light Aqua	Plate 1 x 1	with 5 Petals
	2	3031.dat	Bright Green	Plate 4 x 4	
	2	22888.dat	Bright Green	Plate 4 x 8	Round Semicircle
	2	3024.dat	Pearl Gold	Plate 1 x 1	
	1	32828.dat	Pearl Gold		Round with Bar
	3	2412b.dat	Reddish Brown	Tile 1 x 2 C	Grille with Groove
	1	4871.dat	Reddish Brown	Slope Brick Inverted w	45 4 x 2 Double ith Open Centre
	1	27928.dat	Reddish Brown		with One Stud with s and Raised Tab
	1	41682.dat	Reddish Brown	Bracket 2 x Centred	2 - 1 x 2 Up
	1	44302a.dat	Reddish Brown	with Dual l	1 x 2 Locking Finger on End th Groove on Short
	1	99780.dat	Reddish Brown	Bracket 1 x	2 - 1 x 2 Up
	2	3069b.dat	Red	Tile 1 x 2 w	vith Groove
	1	20482.dat	White	Tile 1 x 1 R Pin Hole	Round with Pin and
	4	23443.dat	White	Bar Tube wi	th Handle
	1	30374.dat	White	Bar 4L Ligh	ntsaber Blade
	4	32126.dat	White	_	nector Toggle Joint
	4	37762.dat	White	Cylinder 1 x with 0.5L	x 1.333 Bar and Bar Hole
	4	78258.dat	White	Bar 2L with	Stop Ring












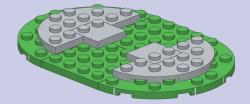


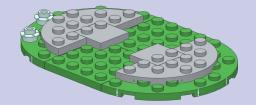
















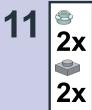












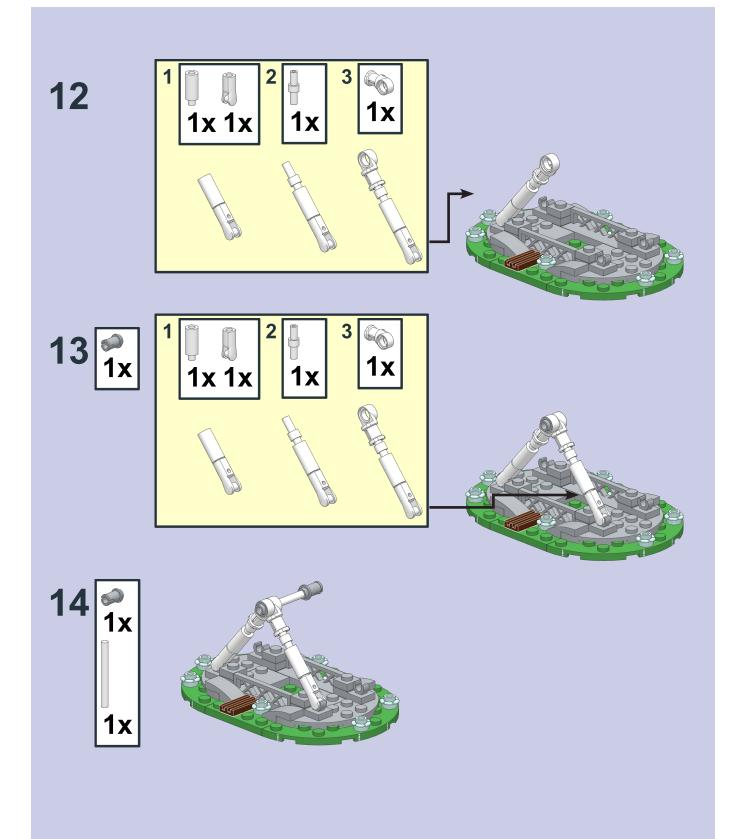


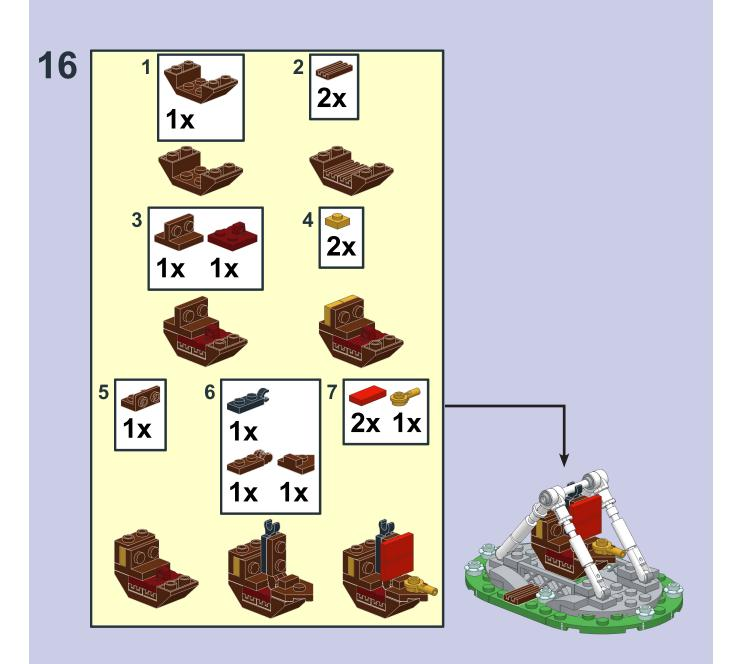


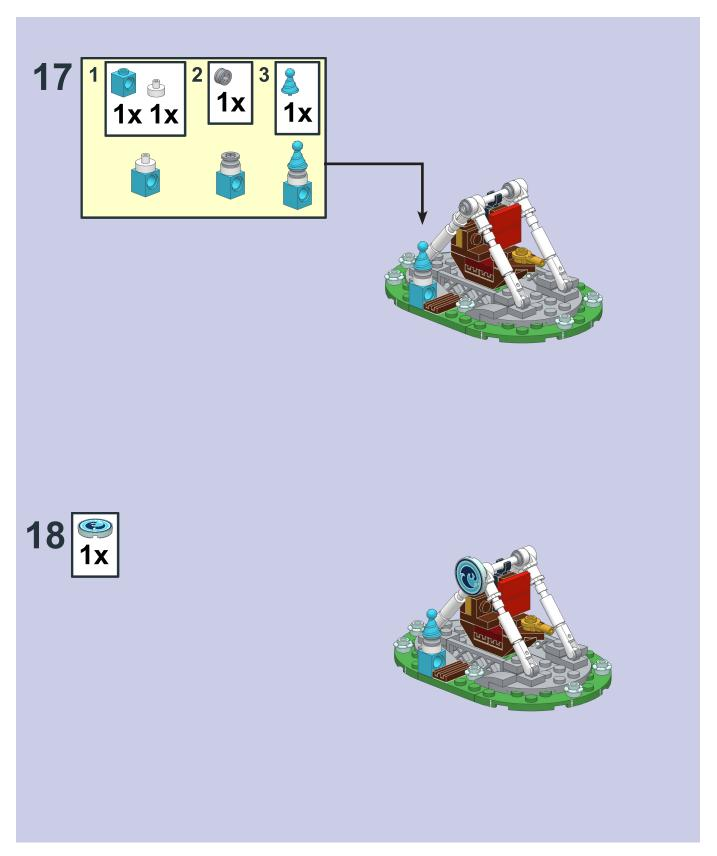












BrickNerd was a LEGO fan website that was started by Tommy Williamson. Relaunched in 2021 by Dave Schefcik and some of the best LEGO builders in the world, the site continues the mission started by Tommy: to show the best of the LEGO fan community online with builds, interviews and articles. *BrickJournal* is proud to continue its partnership with BrickNerd.



You can go to the BrickNerd website by typing: https://bricknerd.com/ on your browser or by scanning this QR code!