

# Arts and Crafts Supplies

Design and Instructions by the BrickNerd Team

It's time to get crafty! For the art theme in this issue, we designed three mini-build of art supplies you'd find at a craft shop including scissors, a paintbrush and some paint, and an easel and canvas.

The scissors feature back-to-back mudguards for the shape of the handles using a fun SNOT technique made possible with the new 1x1x2/3 brick with a hole in it. They also pivot like a real pair, though we don't recommend using them to cut any paper.

For the paint supplies, you can customize your paint colors and canvas with whatever you want using new 3x3 circle tiles. Also see if you can find the well-placed banana used in the paintbrush.

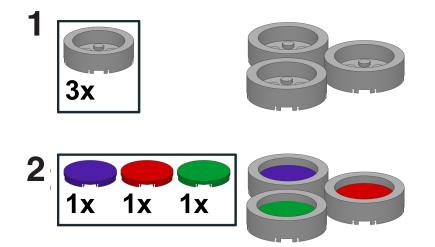
Lastly, the easel and canvas can be used for many different things. Need a MOC card holder at a LEGO convention? Use the mini easel! Want to create your own 8x8 masterpiece? Go for it! Oh, and those older red butterflies can be substituted with the newer yellow ones too (80674).

This was a fun collection to design. We hope you enjoy building them just as much as you like to get artistic with the brick!

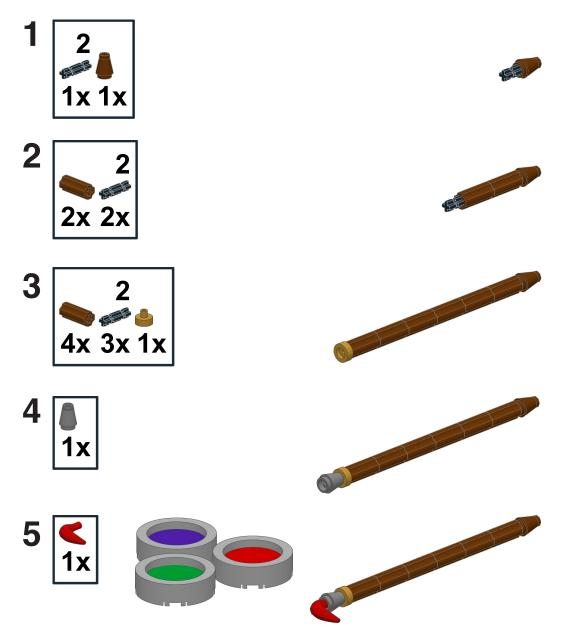
**Parts List** (Parts can be ordered through Bricklink.com by searching by part number and color)

number and color)			
~ ,	y <b>Part</b> 35442.dat	Color	Description Plate Gear 6 Tooth 2 x 2
1	35442.dat 67095.dat	Md. Lilac Md. Lilac	
1 4	3023.dat	Black	Tile 3 x 3 Round Plate 1 x 2
4	3023.dat	Black	Plate 1 x 1
4	3024.dat 3070b.dat	Black	Tile 1 x 1 with Groove
4	30364.dat	Black	
-			Hinge Brick 1 x 2 Locking with Single Finger On End
6	32062.dat	Black	Technic Axle 2 Notched
1	44302a.dat	Black	Hinge Plate 1 x 2 Locking with Dual Finger on End Vertical with Groove on Short Side
4	50967.dat	Black	Slope Brick Curved 8 x 1 x 1 & 2/3 with Arch
4	61678.dat	Black	Slope Brick Curved 4 x 1
12	86996.dat	Black	Plate 1 x 1 x 0.667
2	25269.dat	Green	Tile 1 x 1 Corner Round
2	27925.dat	Green	Tile 2 x 2 Corner Round
1	67095.dat	Green	Tile 3 x 3 Round
1	25269.dat	Yellow	Tile 1 x 1 Corner Round
3	2429.dat	Tan	Hinge Plate 1 x 4 Base
3	2430.dat	Tan	Hinge Plate 1 x 4 Top
2	3623.dat	Tan	Plate 1 x 3
3	3666.dat	Tan	Plate 1 x 6
3	4162.dat	Tan	Tile 1 x 8
2	6636.dat	Tan	Tile 1 x 6
3	15207.dat	Tan	Panel 1 x 4 x 1 with Rounded Corners, Thin Wall
2	60479.dat	Tan	Plate 1 x 12
1	69729.dat	Tan	Tile 2 x 6
1	27925.dat	Bright Lt Orange	Tile 2 x 2 Corner Round
1	20482.dat	Pearl Gold	Tile 1 x 1 Round with Pin and Pin Hole
1	79393.dat	Orange	Tile Round Corner 3 x 3 Macaroni
1	4589.dat	Reddish Brown	Cone 1 x 1
6	59443.dat	Reddish Brown	Technic Axle Joiner Inline Smooth
1	33085.dat	Red	Minifig Food Banana
1	67095.dat	Red	Tile 3 x 3 Round
2	95828.dat	Red	Animal Butterfly with Stud Tube and Pin Hole
1	15573.dat	White	Plate 1 x 2 with Groove with 1 Centre Stud, without Understud
1	41539.dat	White	Plate 8 x 8
1	3673.dat	Lt. Bluish Grey	Technic Pin
2	3700.dat	Lt. Bluish Grey	Technic Brick 1 x 2 with Hole
2	3710.dat	Lt. Bluish Grey	Plate 1 x 4
2	4477.dat	Lt. Bluish Grey	Plate 1 x 10
2	60479.dat	Lt. Bluish Grey	Plate 1 x 12
2	63864.dat	Lt. Bluish Grey	Tile 1 x 3
3	68325.dat	Lt. Bluish Grey	Brick 4 x 4 Round with 3 x 3 Recess with Hole and Snapstud
2	85970.dat	Lt. Bluish Grey	Slope Brick Curved 1 x 8 with Plate 1 x 2
1	59900.dat	Metallic Silver	Cone 1 x 1 with Stop
6	78258.dat	Dark Bluish Grey	Bar 2L with Thick Stop and Pin Holes

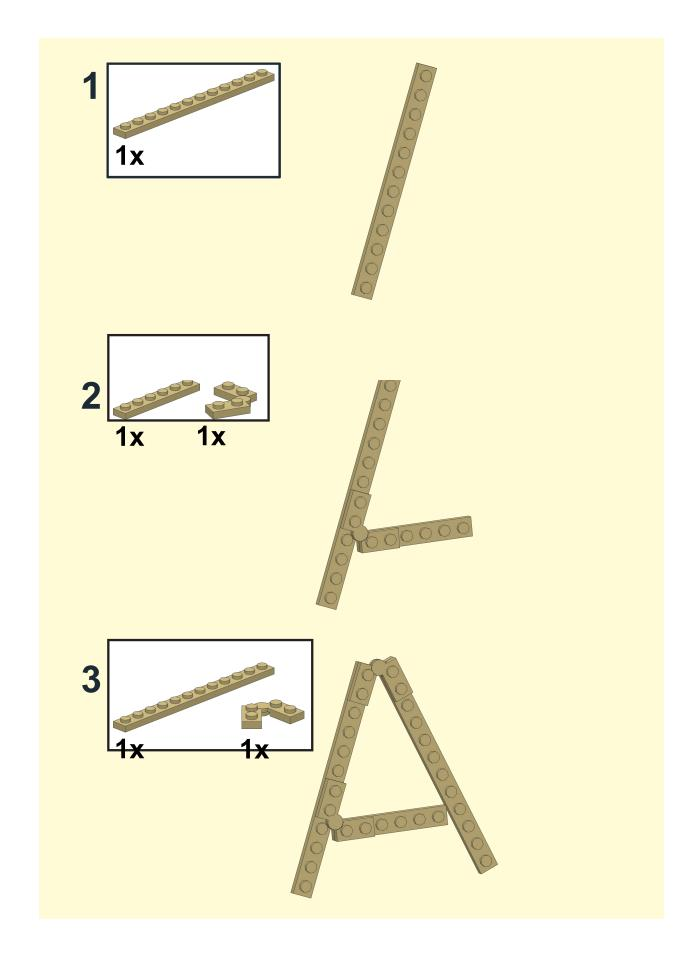
## Paint

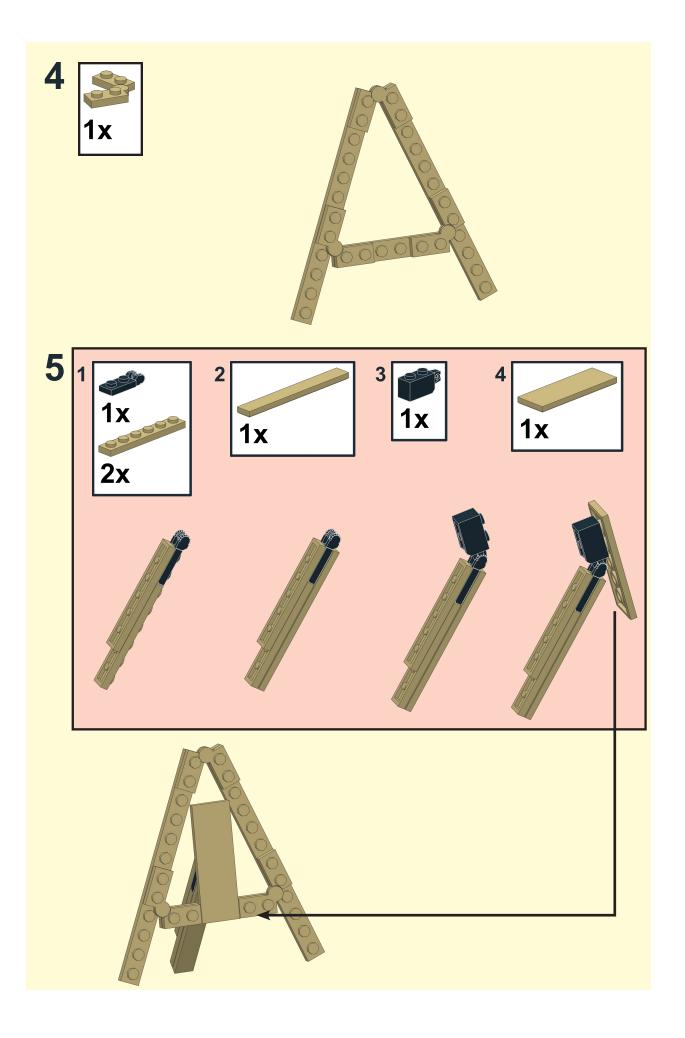


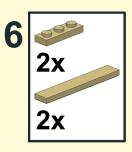
### Brush



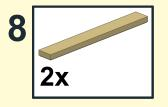
#### Easel



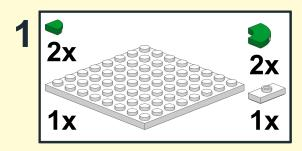


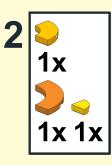































#### Scissors

3

